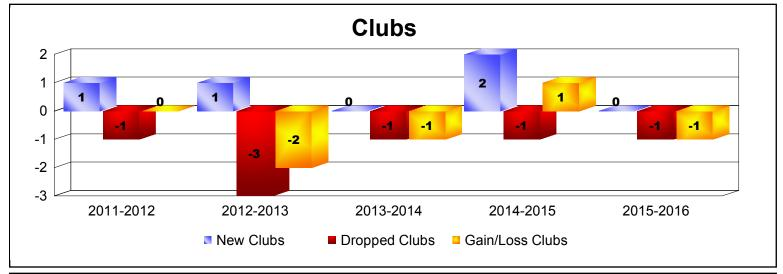
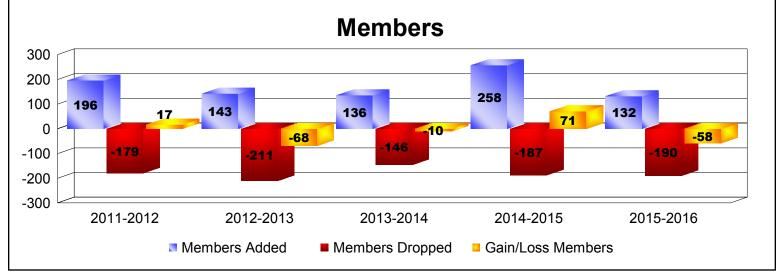
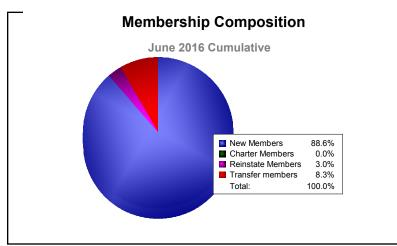
District 8 S

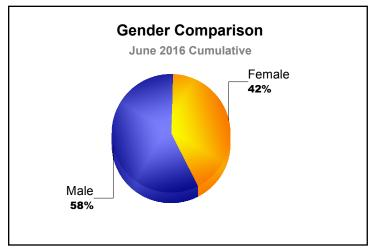
As of June 2016 Cumulative

Year	New Clubs	Dropped Clubs	Gain/ Loss Clubs	New Members	Charter Members	Reinstate Members	Transfer Members	Total Member Added	Total Members Dropped	Gain/ Loss Members
2011-2012	1	-1	0	125	58	2	11	196	-179	17
2012-2013	1	-3	-2	92	42	5	4	143	-211	-68
2013-2014	0	-1	-1	114	5	4	13	136	-146	-10
2014-2015	2	-1	1	133	100	3	22	258	-187	71
2015-2016	0	-1	-1	117	0	4	11	132	-190	-58
Average	1	-1	-1	116	41	4	12	173	-183	-10









MBR0065 Page 1 of 1 9/15/2016 10:45:55AM